


All measurements are gross internal areas. Balconies are not included in the calculation Room sizes may be subject to minor alterations Please refer to themews-tw12.com for the most up-to-date floor plans.

Head Office: IDM Properties LLP Office B, West Gainsborough 1 Poole Street, London N1 5EA

- T 020 7739 1650 F 020 7739 0731
- E mail@idmproperties.com W idmproperties.com

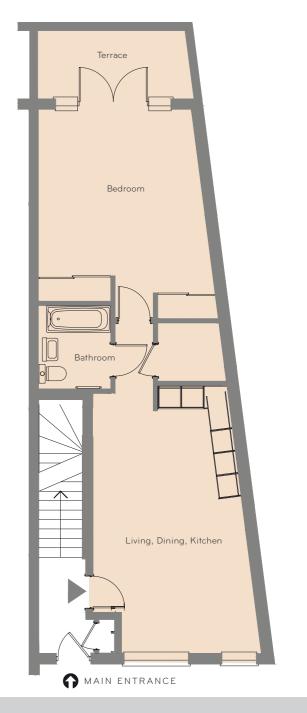
#### Predicted Energy Performance



The energy efficiency rating is a measure of the overall efficiency of a home. The higher the rating the more energy efficient the home is and the lower the fuel bills are likely to be likely to be.



rating is a measure of a home's impact on the environment in terms of carbon dioxide (CO<sup>2</sup>) emissions. The higher the rating, the less impact it has on the environment.



THE MEWS THE MEWS

### Apartment 1 | 92.8m<sup>2</sup> | 999ft<sup>2</sup> total area

LIVING, DINING, KITCHEN 5.68m x 6.83m (33.4m<sup>2</sup> | 360ft<sup>2</sup>)

BEDROOM 1 3.67m x 4.17m (13.8m<sup>2</sup> | 149ft<sup>2</sup>) BEDROOM 2 4.21m x 3.57m (13.9m<sup>2</sup> | 150ft<sup>2</sup>)

BEDROOM 3 3.91m x 3.03m (10.1m<sup>2</sup> | 109ft<sup>2</sup>)

# Apartment 2A | 74.0m<sup>2</sup> | 805ft<sup>2</sup> total area

LIVING, DINING, KITCHEN BEDROOM 2 5.42m x 4.81m 5.99m x 2.77m (25.2m<sup>2</sup> | 271ft<sup>2</sup>) (13.6m<sup>2</sup> | 146ft<sup>2</sup>)

BEDROOM 1 4.82m x 3.96m (16.2m<sup>2</sup> | 174ft<sup>2</sup>)

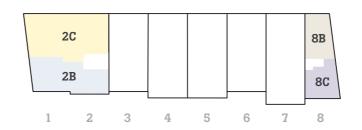
# Apartment 8A | 61.9m<sup>2</sup> | 666ft<sup>2</sup> total area

LIVING, DINING, KITCHEN BEDROOM 6.80m x 4.43m 5.52m x 4.59m (29.0m<sup>2</sup> | 312ft<sup>2</sup>) (23.3m<sup>2</sup> | 251ft<sup>2</sup>)







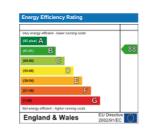


All measurements are gross internal areas. Balconies are not included in the calculation Room sizes may be subject to minor alterations
Please refer to themews-tw12.com for the most up-to-date floor plans.

Head Office: IDM Properties LLP Office B, West Gainsborough 1 Poole Street, London N1 5EA

- T 020 7739 1650 F 020 7739 0731
- E mail@idmproperties.com W idmproperties.com

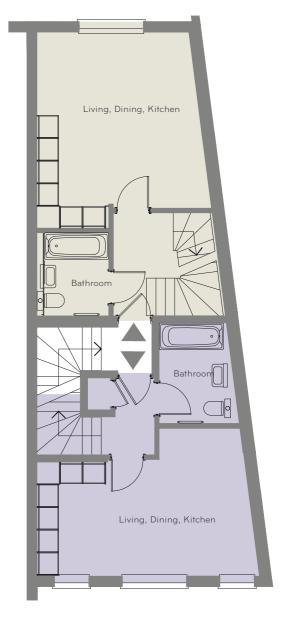
### Predicted Energy Performance



The energy efficiency rating is a measure of the overall efficiency of a home. The higher the rating the more energy efficient the home is and the lower the fuel bills are likely to be.



rating is a measure of a home's impact on the environment in terms of carbon dioxide (CO<sup>2</sup>) emissions. The higher the rating, the less impact it has on the environment.



THE MEWS THE MEWS

Apartment 2B | 64.8m<sup>2</sup> | 698ft<sup>2</sup> total area

BEDROOM 2

3.81m x 2.70m

(9.4m<sup>2</sup> | 101ft<sup>2</sup>)

LIVING, DINING, KITCHEN 3.99m x 6.26m (25.0m<sup>2</sup> | 269ft<sup>2</sup>)

BEDROOM 1 3.54m x 4.05m (12.4m<sup>2</sup> | 133ft<sup>2</sup>) Apartment 2C | 98.6m<sup>2</sup> | 1061ft<sup>2</sup> total area

3.53m x 2.97m

(10.8m<sup>2</sup> | 116ft<sup>2</sup>)

LIVING, DINING, KITCHEN BEDROOM 2 6.60m x 6.26m 4.09m x 4.95m (34.5m<sup>2</sup> | 371ft<sup>2</sup>) (14.6m<sup>2</sup> | 157ft<sup>2</sup>) BEDROOM 3 BEDROOM 1

4.26m x 3.77m

(13.4m<sup>2</sup> | 144ft<sup>2</sup>)

Apartment 8B | 53m<sup>2</sup> | 570ft<sup>2</sup> total area

LIVING, DINING, KITCHEN BEDROOM 5.18m x 4.62m 5.50m x 4.30m (22.0m<sup>2</sup> | 237ft<sup>2</sup>) (16.0m<sup>2</sup> | 172ft<sup>2</sup>) Apartment 8C | 54m<sup>2</sup> | 581ft<sup>2</sup> total area

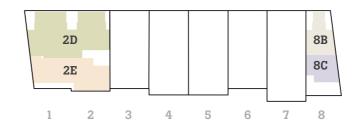
LIVING, DINING, KITCHEN BEDROOM 3.90m x 5.89m 4.66m x 5.68m (19.0m² | 204ft²) (20.0m<sup>2</sup> | 215ft<sup>2</sup>)



Second floor | 8 The Mews | Apartments





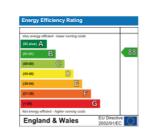


All measurements are gross internal areas. Balconies are not included in the calculation Room sizes may be subject to minor alterations
Please refer to themews-tw12.com for the most up-to-date floor plans.


Head Office: IDM Properties LLP Office B, West Gainsborough 1 Poole Street, London N1 5EA

- T 020 7739 1650 F 020 7739 0731
- E mail@idmproperties.com W idmproperties.com

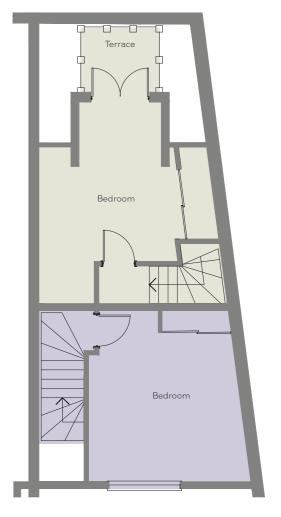
### Predicted Energy Performance



The energy efficiency rating is a measure of the overall efficiency of a home. The higher the rating the more energy efficient the home is and the lower the fuel bills are likely to be.



rating is a measure of a home's impact on the environment in terms of carbon dioxide (CO<sup>2</sup>) emissions. The higher the rating, the less impact it has on the environment.



THE MEWS THE MEWS

LIVING, DINING, KITCHEN

BEDROOM 2 4.26m x 3.81m (12.6m<sup>2</sup> | 136ft<sup>2</sup>) LIVING, DINING, KITCHEN 4.07m x 6.26m (24.5m<sup>2</sup> | 264ft<sup>2</sup>)

Apartment 2E | 57.0m<sup>2</sup> | 614ft<sup>2</sup> total area

BEDROOM 4.37m x 4.68m (18.3m<sup>2</sup> | 197ft<sup>2</sup>) Apartment 8B | 53m<sup>2</sup> | 570ft<sup>2</sup> total area

LIVING, DINING, KITCHEN 5.18m x 4.62m (22.0m<sup>2</sup> | 237ft<sup>2</sup>)

BEDROOM 5.50m x 4.30m (16.0m² | 172ft²) Apartment 8C | 54m<sup>2</sup> | 581ft<sup>2</sup> total area

LIVING, DINING, KITCHEN 3.90m x 5.89m (19.0m² | 204ft²)

BEDROOM 4.66m x 5.68m (20.0m<sup>2</sup> | 215ft<sup>2</sup>)



Apartment 2D | 70.0m² | 753ft² total area

4.60m x 6.26m (26.7m<sup>2</sup> | 287ft<sup>2</sup>)

BEDROOM 1 4.60m x 3.51m (14.3m<sup>2</sup> | 154ft<sup>2</sup>)