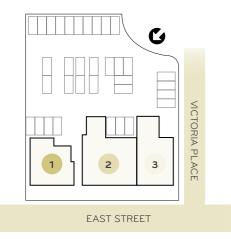
### Rosebery House

**Rosebery House** 

## Floorplans



ENTRANCE FROM CAR PARK U **B**0 4 UNIT 1 UNIT 2 G MAIN

ENTRANCE

UNIT 1 Total Area (118.2m<sup>2</sup>, 1272ft<sup>2</sup>) UNIT 2 Total Area (162.4m<sup>2</sup>, 1748ft<sup>2</sup>) UNIT 3 Total Area (119.1m<sup>2</sup>, 1282ft<sup>2</sup>)



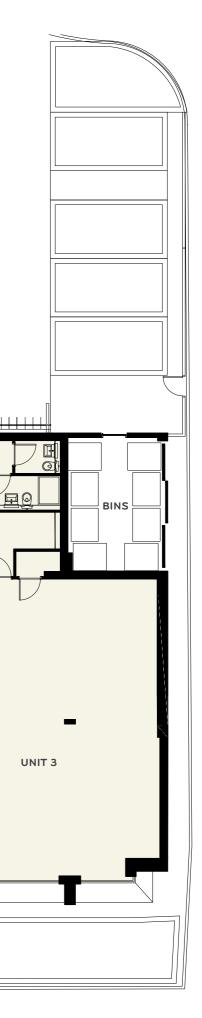
### FLOOR

3rd	
2nd	
1st	
GROUND	

All measurements are gross internal areas. Room sizes may be subject to minor alterations. Please refer to roseberyhouse-kt17.com for the most up-to-date floor plans.

Head Office: IDM Properties LLP, Office B, West Gainsborough, 1 Poole Street, London N1 5EA

+44 (0)20 7739 1650 mail@idmproperties.com idmproperties.com



**Ground Floor** Rosebery House Entrance / Offices



1

APT 1

FLOOR

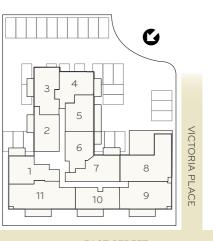
3rd 2nd 1st GROUND

All measurements are gross internal areas. Room sizes may be subject to minor alterations. Please refer to roseberyhouse-kt17.com for the most up-to-date floor plans.

Head Office: IDM Properties LLP, Office B, West Gainsborough, 1 Poole Street, London N1 5EA

+44 (0)20 7739 1650 mail@idmproperties.com idmproperties.com

APT 10



EAST STREET

**First Floor** \_\_\_\_\_ **Rosebery House** Apartments

**—** 

11







### **APARTMENT 1** Total Area (51.3m<sup>2</sup>, 552.2ft<sup>2</sup>)

Living, Dining, Kitchen 3.2m x 6.4m (21.6m<sup>2</sup>, 232.5ft<sup>2</sup>)

Bedroom 2.8m x 3.7m (11.8m<sup>2</sup>, 127.0ft<sup>2</sup>)

ENERGY EFFICIENCY RATING 7.30 ENVIRONMENTAL IMPACT (CO<sub>2</sub>) 76C

### APARTMENT 2 Total Area (41.8m<sup>2</sup>, 449.9ft<sup>2</sup>)

Living, Dining, Kitchen 5.5m x 4.2m (23.2m<sup>2</sup>, 249.7ft<sup>2</sup>)

Bedroom 2.7m x 4.0m (13.7m<sup>2</sup>, 147.4ft<sup>2</sup>)

ENERGY EFFICIENCY RATING 76C ENVIRONMENTAL IMPACT (CO<sub>2</sub>) 78C

### APARTMENT 3 Total Area (53.0m<sup>2</sup>, 570.5ft<sup>2</sup>)

Living, Dining, Kitchen 5.2m x 4.7m (24.9m<sup>2</sup>, 268ft<sup>2</sup>)

Bedroom 3.3m x 3.8m (12.7m<sup>2</sup>, 136.7ft<sup>2</sup>)

ENERGY EFFICIENCY RATING 75C ENVIRONMENTAL IMPACT (CO<sub>2</sub>) 78C

### **APARTMENT 4** Total Area (49.5m<sup>2</sup>, 532.8ft<sup>2</sup>)

Living, Dining, Kitchen 4.6m x 5.1m (25.2m<sup>2</sup>, 271.2ft<sup>2</sup>)

Bedroom 3.1m x 3.9m (11.8m<sup>2</sup>, 127ft<sup>2</sup>)

ENERGY EFFICIENCY RATING 70C ENVIRONMENTAL IMPACT (CO<sub>2</sub>) 73C

### **APARTMENT 5** Total Area (49.5m<sup>2</sup>, 532.8ft<sup>2</sup>)

Living, Dining, Kitchen 6.2m x 5.3m (25.1m<sup>2</sup>, 270.1ft<sup>2</sup>)

Bedroom 4.2m x 2.9m (13.0m<sup>2</sup>, 139.9ft<sup>2</sup>)

ENERGY EFFICIENCY RATING 74C ENVIRONMENTAL IMPACT (CO<sub>2</sub>) 77C

### APARTMENT 6 Total Area (48.8m<sup>2</sup>, 525.2ft<sup>2</sup>)

Living, Dining, Kitchen 6.4m x 3.2m (22.9m<sup>2</sup>, 246.4ft<sup>2</sup>)

Bedroom 3.7m x 3.2m (13.3m<sup>2</sup>, 143.2ft<sup>2</sup>)

ENERGY EFFICIENCY RATING 77C ENVIRONMENTAL IMPACT (CO2) 80C

### **APARTMENT 7** Total Area (56.4m<sup>2</sup>, 607ft<sup>2</sup>)

Living, Dining, Kitchen 3.9m x 5.8m (26.5m<sup>2</sup>, 285.2ft<sup>2</sup>)

### Bedroom

3.4m x 4.1m (15.1m<sup>2</sup>, 162.5ft<sup>2</sup>)

ENERGY EFFICIENCY RATING ENVIRONMENTAL IMPACT (CO<sub>2</sub>) 79C

770

### **APARTMENT 8** Total Area (86.9m<sup>2</sup>, 935.3ft<sup>2</sup>)

Living, Dining, Kitchen 4.4m x 9.0m (38.1m<sup>2</sup>, 410.1ft<sup>2</sup>)

Bedroom 1 3.9m x 2.9m (14.8m<sup>2</sup>, 159.3ft<sup>2</sup>)

Bedroom 2 3.2m x 3.2m (13.0m<sup>2</sup>, 139.9ft<sup>2</sup>)

ENERGY EFFICIENCY RATING 68D ENVIRONMENTAL IMPACT (CO2) 71C

### **APARTMENT 9**

Total Area (68.8m<sup>2</sup>, 736.2ft<sup>2</sup>) Living, Dining, Kitchen

5.3m x 4.6m (24.0m<sup>2</sup>, 258.3ft<sup>2</sup>)

Bedroom 1 3.2m x 3.6m (16.6m<sup>2</sup>, 178.7ft<sup>2</sup>)

Bedroom 2 3.1m x 2.5m (9.6m², 103.3ft²)

ENERGY EFFICIENCY RATING ENVIRONMENTAL IMPACT (CO2) 76C

**APARTMENT 10** Total Area (48.0m<sup>2</sup>, 516.6ft<sup>2</sup>)

Living, Dining, Kitchen 5.9m x 4.7m (26.0m<sup>2</sup>, 279.9ft<sup>2</sup>)

Bedroom 3.4m x 2.8m (10.6m<sup>2</sup>, 114.1ft<sup>2</sup>)

ENERGY EFFICIENCY RATING 76C ENVIRONMENTAL IMPACT (CO<sub>2</sub>) 78C

74C

### **APARTMENT 11** Total Area (84.8m<sup>2</sup>, 912.7ft<sup>2</sup>)

Living, Dining, Kitchen 5.3m x 5.3m (28.6m<sup>2</sup>, 307.8ft<sup>2</sup>)

Bedroom 1 3.4m x 3.1m (13.7m<sup>2</sup>, 147.4ft<sup>2</sup>)

Bedroom 2 2.8m x 3.9m (8.2m<sup>2</sup>, 88.3ft<sup>2</sup>)

Bedroom 3 2.7m x 2.4m (11.5m<sup>2</sup>, 123.8ft<sup>2</sup>)

ENERGY EFFICIENCY RATING ENVIRONMENTAL IMPACT (CO<sub>2</sub>) 76C

74C

First Floor Rosebery House

# Apartments



APT 12



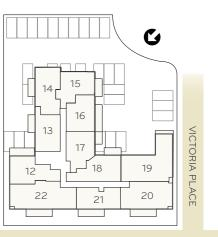
FLOOR

3rd 2nd 1st GROUND

All measurements are gross internal areas. Room sizes may be subject to minor alterations. Please refer to roseberyhouse-kt17.com for the most up-to-date floor plans.


Head Office: IDM Properties LLP, Office B, West Gainsborough, 1 Poole Street, London N1 5EA

+44 (0)20 7739 1650 mail@idmproperties.com idmproperties.com



EAST STREET

**Second Floor Rosebery House** Apartments 12-22





### **APARTMENT 12** Total Area (55.2m<sup>2</sup>, 594.1ft<sup>2</sup>)

Living, Dining, Kitchen 3.4m x 6.0m (22.3m<sup>2</sup>, 240.0ft<sup>2</sup>)

Bedroom 3.9m x 5.4m (18.1m<sup>2</sup>, 194.8ft<sup>2</sup>)

ENERGY EFFICIENCY RATING 700 ENVIRONMENTAL IMPACT (CO<sub>2</sub>) 73C

### **APARTMENT 13** Total Area (53.0m<sup>2</sup>, 570.5ft<sup>2</sup>)

Living, Dining, Kitchen 5.7m x 4.8m (27.0m<sup>2</sup>, 290.6ft<sup>2</sup>)

Bedroom 2.8m x 4.1m (14.7m<sup>2</sup>, 158.2ft<sup>2</sup>)

ENERGY EFFICIENCY RATING 73C ENVIRONMENTAL IMPACT (CO<sub>2</sub>) 75C

### **APARTMENT 14** Total Area (50.7m<sup>2</sup>, 545.7ft<sup>2</sup>)

Living, Dining, Kitchen 5.1m x 4.7m (24.6m<sup>2</sup>, 264.8ft<sup>2</sup>)

Bedroom 3.5m x 3.2m (11.8m<sup>2</sup>, 127.0ft<sup>2</sup>)

ENERGY EFFICIENCY RATING 73C ENVIRONMENTAL IMPACT (CO<sub>2</sub>) 75C

### **APARTMENT 15** Total Area (48.8m<sup>2</sup>, 525.2ft<sup>2</sup>)

Living, Dining, Kitchen 4.8m x 5.0m (25.7m<sup>2</sup>, 276.6ft<sup>2</sup>)

Bedroom 3.0m x 3.9m (11.8m<sup>2</sup>, 127.0ft<sup>2</sup>)

ENERGY EFFICIENCY RATING 68D ENVIRONMENTAL IMPACT (CO<sub>2</sub>) 71C

### **APARTMENT 16** Total Area (50.2m², 540.3ft²)

Living, Dining, Kitchen 5.6m x 5.5m (25.5m<sup>2</sup>, 274.4ft<sup>2</sup>)

Bedroom 3.8m x 2.9m (13.3m<sup>2</sup>, 143.2ft<sup>2</sup>)

ENERGY EFFICIENCY RATING 70C ENVIRONMENTAL IMPACT (CO<sub>2</sub>) 73C

### **APARTMENT 17** Total Area (49.4m<sup>2</sup>, 531.7ft<sup>2</sup>)

Living, Dining, Kitchen 6.6m x 3.0m (21.8m<sup>2</sup>, 234.6ft<sup>2</sup>)

Bedroom 4.1m x 3.2m (14.6m<sup>2</sup>, 157.0ft<sup>2</sup>)

ENERGY EFFICIENCY RATING ENVIRONMENTAL IMPACT (CO<sub>2</sub>) 78C

### **APARTMENT 18** Total Area (51.3m<sup>2</sup>, 552.2ft<sup>2</sup>)

Living, Dining, Kitchen 3.6m x 5.5m (23.6m<sup>2</sup>, 254.0ft<sup>2</sup>)

### Bedroom

3.4m x 3.7m (13.4m<sup>2</sup>, 144.2ft<sup>2</sup>)

ENERGY EFFICIENCY RATING 750 ENVIRONMENTAL IMPACT (CO<sub>2</sub>) 78C

### **APARTMENT 19** Total Area (68.4m<sup>2</sup>, 736.3ft<sup>2</sup>)

Living, Dining, Kitchen 6.0m x 4.6m (27.9m<sup>2</sup>, 300.3ft<sup>2</sup>)

Bedroom 1 3.3m x 3.8m (13.4m<sup>2</sup>, 144.2ft<sup>2</sup>)

Bedroom 2 2.3m x 2.9m (8.9m<sup>2</sup>, 95.8ft<sup>2</sup>)

ENERGY EFFICIENCY RATING 66D ENVIRONMENTAL IMPACT (CO2) 70C

### **APARTMENT 20** Total Area (68.0m<sup>2</sup>, 731.9ft<sup>2</sup>)

Living, Dining, Kitchen 5.4m x 4.4m (25.3m<sup>2</sup>, 272.3ft<sup>2</sup>)

Bedroom 1 3.2m x 3.9m (15.8m<sup>2</sup>, 170.0ft<sup>2</sup>)

Bedroom 2 3.0m x 2.2m (9.2m<sup>2</sup>, 99.0ft<sup>2</sup>)

ENERGY EFFICIENCY RATING 69C ENVIRONMENTAL IMPACT (CO2) 72C

### **APARTMENT 21** Total Area (45.9m<sup>2</sup>, 494.0ft<sup>2</sup>)

Living, Dining, Kitchen 5.9m x 4.4m (23.7m<sup>2</sup>, 255.1ft<sup>2</sup>)

Bedroom 3.7m x 3.1m (13.3m<sup>2</sup>, 143.2ft<sup>2</sup>)

ENERGY EFFICIENCY RATING ENVIRONMENTAL IMPACT (CO<sub>2</sub>) 76C

73C

### **APARTMENT 22** Total Area (87.9m<sup>2</sup>, 946.1ft<sup>2</sup>)

Living, Dining, Kitchen 4.8m x 6.4m (32.5m<sup>2</sup>, 349.8ft<sup>2</sup>)

Bedroom 1 3.4m x 3.9m (13.4m<sup>2</sup>, 144.2ft<sup>2</sup>)

Bedroom 2 3.9m x 2.7m (10.4m<sup>2</sup>, 144.2ft<sup>2</sup>)

Bedroom 3 2.5m x 3.9m (11.5m<sup>2</sup>, 123.8ft<sup>2</sup>)

ENERGY EFFICIENCY RATING ENVIRONMENTAL IMPACT (CO<sub>2</sub>) 72C

69C

Second Floor Rosebery House

Apartments

12

 $\overset{\cdot}{N}$ 



APT 23



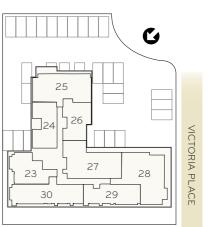
FLOOR

3rd 2nd 1st GROUND

All measurements are gross internal areas. Room sizes may be subject to minor alterations. Please refer to roseberyhouse-kt17.com for the most up-to-date floor plans.

Head Office: IDM Properties LLP, Office B, West Gainsborough, 1 Poole Street, London N1 5EA

+44 (0)20 7739 1650 mail@idmproperties.com idmproperties.com




EAST STREET

Third Floor Rosebery House Apartments 23-30







### **APARTMENT 23** Total Area (51.1m<sup>2</sup>, 550.0ft<sup>2</sup>)

Living, Dining, Kitchen 6.2m x 3.9m (23.8m<sup>2</sup>, 256.1ft<sup>2</sup>)

Bedroom 4.3m x 2.7m (12.3m<sup>2</sup>, 132.4ft<sup>2</sup>)

ENERGY EFFICIENCY RATING 800 ENVIRONMENTAL IMPACT (CO<sub>2</sub>) 82B

### **APARTMENT 24** Total Area (49.4m<sup>2</sup>, 531.7ft<sup>2</sup>)

Living, Dining, Kitchen 5.2m x 6.0m (27.3m<sup>2</sup>, 293.9ft<sup>2</sup>)

Bedroom 3.2m x 4.2m (13.1m<sup>2</sup>, 141.0ft<sup>2</sup>)

ENERGY EFFICIENCY RATING 79C ENVIRONMENTAL IMPACT (CO<sub>2</sub>) 82B

### **APARTMENT 25** Total Area (81.9m<sup>2</sup>, 881.5ft<sup>2</sup>)

Living, Dining, Kitchen 7.2m x 3.3m (22.7m<sup>2</sup>, 244.3ft<sup>2</sup>)

Bedroom 1 3.3m x 3.8m (16.0m<sup>2</sup>, 172.2ft<sup>2</sup>)

Bedroom 2 3.1m x 3.0m (11.3m<sup>2</sup>, 121.6ft<sup>2</sup>)

Bedroom 3 3.3m x 2.7m (11.8m², 127.0ft²)

ENERGY EFFICIENCY RATING ENVIRONMENTAL IMPACT (CO<sub>2</sub>) 80C

### APARTMENT 26

Total Area (48.3m<sup>2</sup>, 519.8ft<sup>2</sup>)

Living, Dining, Kitchen 5.1m x 5.2m (25.7m<sup>2</sup>, 276.6ft<sup>2</sup>)

Bedroom 3.3m x 3.2m (13.1m<sup>2</sup>, 141.0ft<sup>2</sup>)

ENERGY EFFICIENCY RATING 79C ENVIRONMENTAL IMPACT (CO<sub>2</sub>) 81B

### **APARTMENT 27**

Total Area (86.8m<sup>2</sup>, 934.3ft<sup>2</sup>)

Living, Dining, Kitchen 5.2m x 6.5m (30.1m<sup>2</sup>, 223.9ft<sup>2</sup>)

Bedroom 1 3.2m x 3.4m (14.5m<sup>2</sup>, 156.0ft<sup>2</sup>)

Bedroom 2 2.7m x 3.9m (12.1m<sup>2</sup>, 130.2ft<sup>2</sup>)

Bedroom 3 2.5m x 3.5m (9.8m<sup>2</sup>, 105.5ft<sup>2</sup>)

ENERGY EFFICIENCY RATING 79C ENVIRONMENTAL IMPACT (CO<sub>2</sub>) 81B

### **APARTMENT 28** Total Area (94.7m<sup>2</sup>, 1019.3ft<sup>2</sup>)

Living, Dining, Kitchen 5.6m x 6.0m (34.0m<sup>2</sup>, 365.9ft<sup>2</sup>)

Bedroom 1 3.7m x 2.7m (13.2m<sup>2</sup>, 142.1ft<sup>2</sup>)

Bedroom 2 2.8m x 3.5m (11.5m<sup>2</sup>, 123.8ft<sup>2</sup>)

Bedroom 3 3.2m x 2.9m (12.1m<sup>2</sup>, 130.2ft<sup>2</sup>)

ENERGY EFFICIENCY RATING 78C ENVIRONMENTAL IMPACT (CO.) 80C

### **APARTMENT 29** Total Area (54.2m<sup>2</sup>, 583.3ft<sup>2</sup>)

Living, Dining, Kitchen 6.9m x 4.2m (27.6m<sup>2</sup>, 297.0ft<sup>2</sup>)

Bedroom 3.9m x 3.8m (16.4m<sup>2</sup>, 176.5ft<sup>2</sup>)

ENERGY EFFICIENCY RATING ENVIRONMENTAL IMPACT (CO2) 83B

81B

**APARTMENT 30** Total Area (72.2m<sup>2</sup>, 777.1ft<sup>2</sup>)

Living, Dining, Kitchen 7.9m x 4.2m (34.9m<sup>2</sup>, 375.6ft<sup>2</sup>)

Bedroom 1 2.9m x 4.4m (13.6m<sup>2</sup>, 146.4ft<sup>2</sup>)

Bedroom 2 2.9m x 3.0m (9.5m<sup>2</sup>, 102.2ft<sup>2</sup>)

ENERGY EFFICIENCY RATING ENVIRONMENTAL IMPACT (CO<sub>2</sub>) 82B

80C

## Third Floor Rosebery House partments

23 - 30